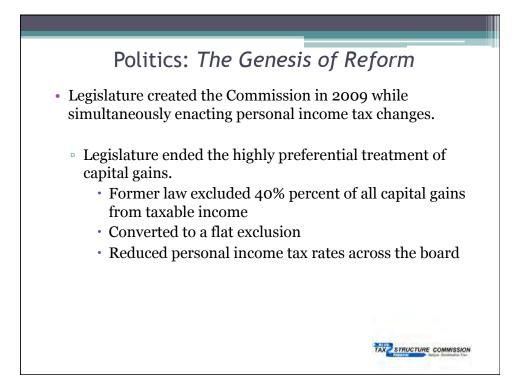
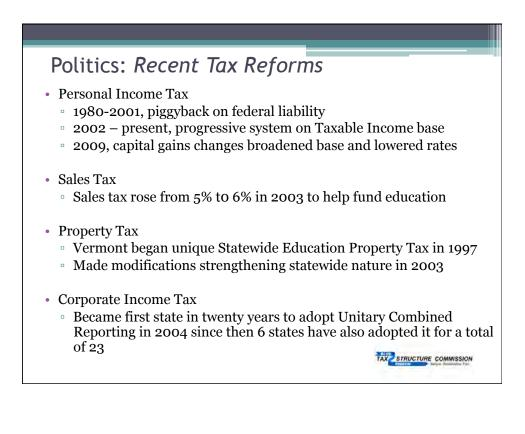
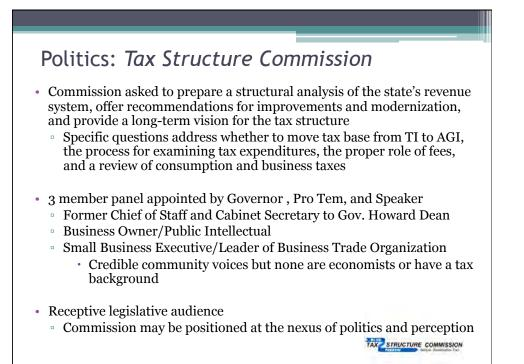
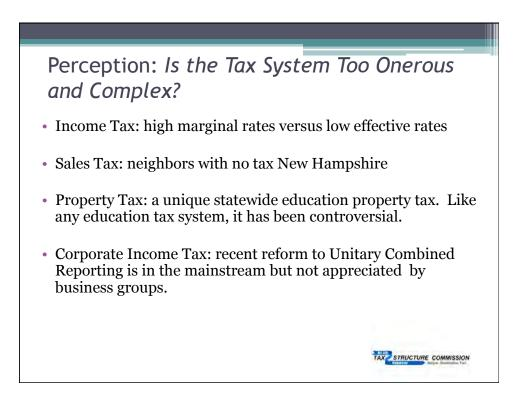


Outline
<ul> <li>Politics</li> <li>The Genesis of Reform</li> <li>Vermont's Recent Tax Reform Efforts</li> <li>The Blue Ribbon Tax Structure Commission</li> </ul>
<ul> <li>Perceptions</li> <li>A Tax System Perceived by Many as Vermonters as Too Onerous and Complex</li> </ul>
<ul> <li>Reform</li> <li>Proposals Under Consideration</li> <li>The Way Forward</li> </ul>
TAX STRUCTURE COMMISSION





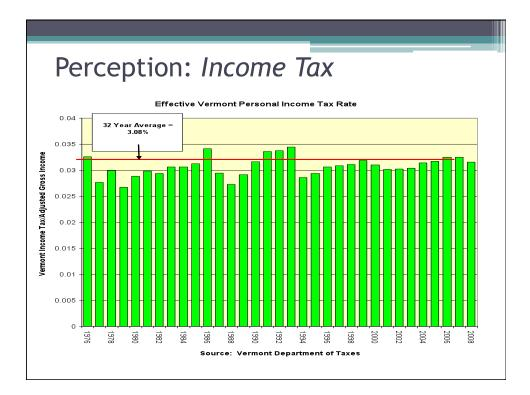


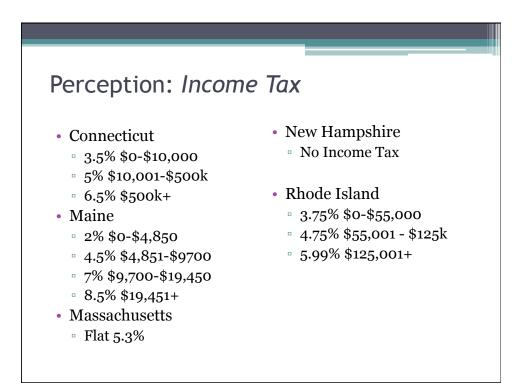


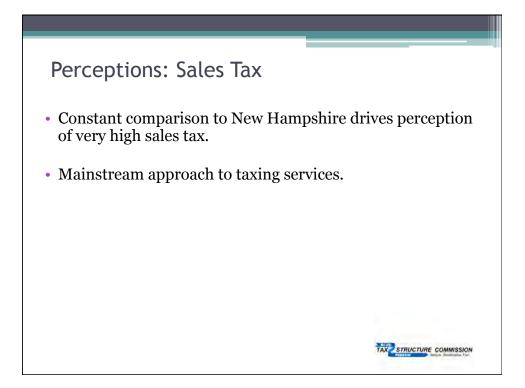
## Perception: Income Tax

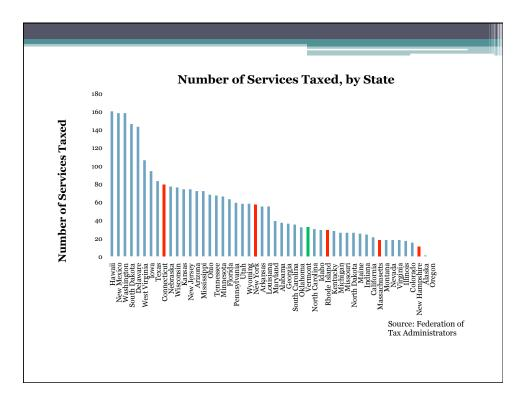
- Perceptions driven by high marginal rates ignore fact that few Vermonters pay that rate. Vermont 18<sup>th</sup> in per capita income tax.
- Problematic comparisons to neighboring states
  - New Hampshire does not levy an income tax.
  - Other New England states and New York use AGI as their tax base
- Pervasive belief in anecdotal reports of tax flight by wealthy Vermonters

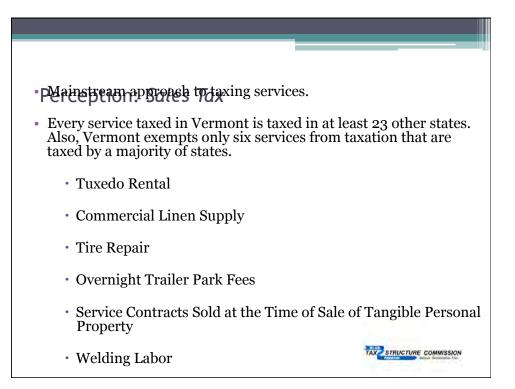
Perception: Income Tax					
" Current Brackets (Federal Taxable Income)	2008 Marginal Rates	Phase I – 2009 Marginal Rates	Phase II – 2010 Marginal Rates		
\$ 0 to \$54,400	3.6%	3.55%	3.55%		
\$54,400 to \$131,450	7.2%	7.00%	6.80%		
\$131,450 to \$200,300	8.5%	8.25%	7.80%		
\$200,300 to \$357,700	9.0%	8.90%	8.80%		
Over \$357,700	9.5%	9.40%	8.95%		
Over \$357,700					

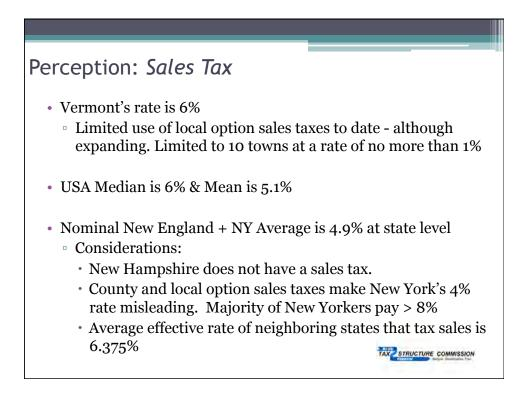


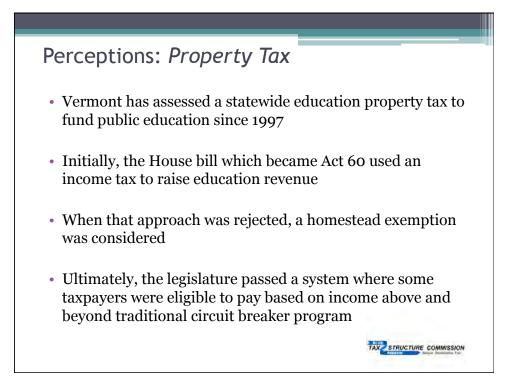


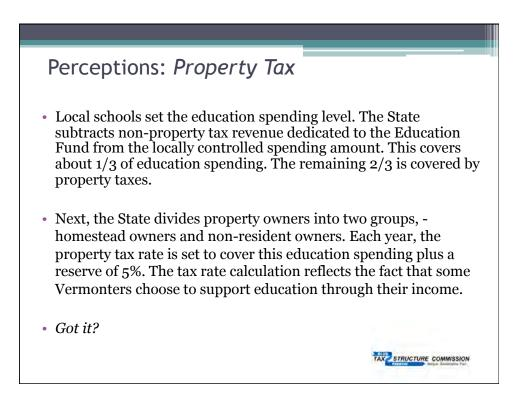












Perception: Property Tax				
<b>Rebate Program</b> (Circuit Breaker) Eligible homeowners pay property tax and apply for rebate.	<b>Prebate Program</b> (Income Sensitivity) Homeowners have the option to pay for education through their income tax.	<b>Property Tax</b> Homeowners pay for education based on property value.		
Household Income \$0-\$47,000	Household Income \$47,000 - \$90,000	Household Income > \$90,000		
70% of households s income.	70% of households support education based on income.			

