

*Electronic Tax Administration (ETA) Preparer Database* 

> FTA September 14, 2009 SB/SE Research

#### **Overview**

• SRFMI:

IRS

- Background and Purpose
- Tests
- Goals
- ETA Preparer Database
  - Background and Purpose
  - What in it



# **SRFMI** Origins

- In 2005, TIGTA\* reported:
  - IRS was not utilizing State Amnesty Information
  - IRS was missing an unique opportunity to pursue admitted State non-compliant taxpayers
- IRS partnered with state tax agencies to acquire data that may help reduce the federal tax gap



\*Treasury Inspector General for Tax Administration

### What is SRFMI?

- States match the IMF/IRTF/BMF/ BRTF\* State and TIN Tickler GLDEP\*\* data extracts against their master files to identify:
  - Federal nonfilers
  - Federal underreporters
  - State amnesty nonfilers

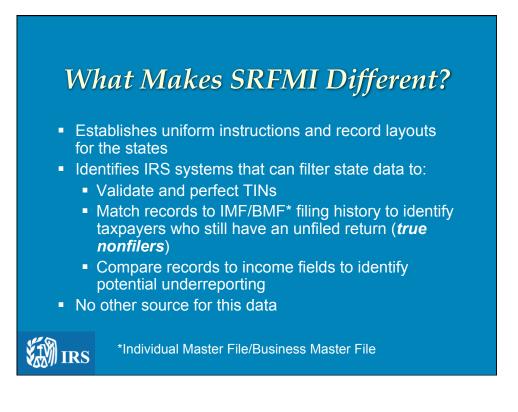


\*Individual Master File/Individual Return Transaction File Business Master File/ Business Return Transaction File \*\*Governmental Liaison Data Exchange Program

### **SRFMI** Extracts

- States will send the IRS four SRFMI extracts
  - Individual
  - Corporate (Form 1120 only)
  - Sales
  - Withholding

**IRS** 



# Counsel Opinion for Using SRFMI Data

- State supplied Federal AGI\* or TXI\*\* is sufficient to determine deficiency
  - Use Information Returns Program (IRP) data as source when available
- Signed state return perjury statement may be treated as an admission and reliable evidence



\* Adjusted Gross Income, \*\*Taxable Income



 SRFMI pilot has captured significant interest for its potential in efficiently utilizing third party information to reduce the tax gap from:

- US Congress
- Government Accountability
  Office (GAO)
- Treasury Inspector General for Tax Administration (TIGTA)
- Taxpayer Advocate Service (TAS)
- States



### SRFMI Tests

- Pre-SRFMI tests in New York and New Jersey
- Phase 1 Arkansas, Iowa, Massachusetts, and New Jersey
  - MA provided state tax amnesty data
  - Cases worked in Automated Substitute for Return (ASFR) and Field Exam

IRS IRS

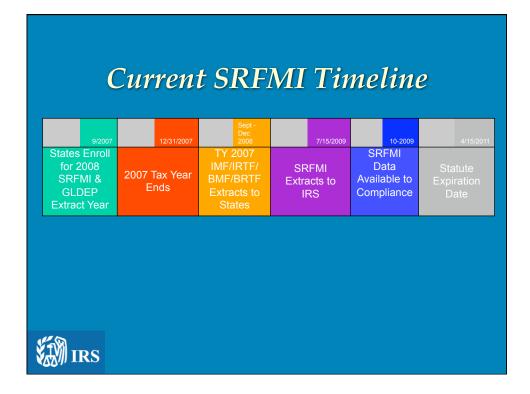
### Phase 1 Field Exam Individual Results - through April 2009

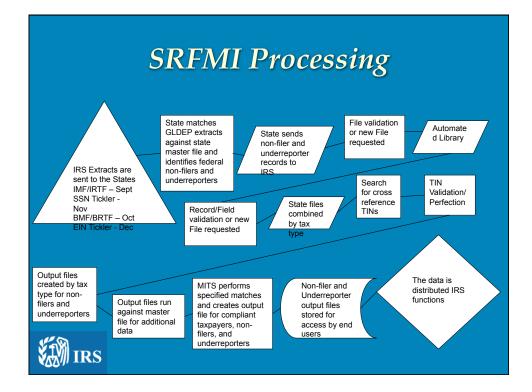
Measure	SRFMI	RA & TCO DIF
	Thru 4/09	As of 4/09
Closures	856	78,480
No Change	2.5%	10.7%
Assessed	\$10,035,686	\$871 M



#### Phase 1 ASFR\* Individual Results - through June 2008

	Mea	sure	SRFMI	FY 07 and FY 08 Program
	Clos	ures	1,252	1,259,812
	T/P I	Returns	56.2%	10.9%
	Defa	ult Rate	43.05%	53.8%
	Audi	t Recons	15.03%	33.5%
	Asse	essed	\$3.75 mil	\$12.3 bil
¥ ĮV	IRS	* Automa	ted Substitute for	Return





# State Commitments by File Type

SRFMI Phase	States Participating	Individual Extract	Corporate Extract	Withholding Extract	Sales Extract	Total Extracts
Phase 1 3/06	4	3	3	4	3	13
Phase 2 7/07	9	9	4	5	5	23
Phase 3 7/08	14	12	8	7	7	34
EY 2008 7/09	36	32	23	18	19	92
EY 2009 7/10	44	39	34	27	33	133
IRS						

State Agency (15)	Individual	Corporate (Form 1120)	Sales	Withholding	Total Records
Arkansas	118,926	21,509	18,649	53,510	212,594
Arizona	189,045	16,747		17,961	223,753
California FTB	1,584,550	71,672			1,656,222
California BOE			365,367		365,367
Delaware	123,808	15,053		98,078	236,939
Georgia	1,782,628				1,782,628
Iowa	101,574	6,498	223,968	36,024	368,064
Kansas	555,210				555,210
Massachusetts	1,020,170	84,850	2,084,407	604,432	3,793,859
Maryland	709,659	72,376			782,035
New Jersey	634,274			486,266	1,120,540
New York	667,040	109,153	275,400	419,402	1,470,995
Ohio	641,772				641,772
Oklahoma			4,190		4,190
Washington			1,441,096		1,441,096
Total Records	8,128,656	397,858	4,413,077	1,715,673	14,655,264


# Phase 3 Filtered Records

F	ile Type	Nonfiler	Underreporters
Indivi	dual SSN	1,145,382	919,851
Sales	SSN	294,502	363,234
Sales	EIN	1,060,931	1,521,026
Corpo	orate	133,110	35.447
Withh	olding SSN	8,429	13,070
Withh	olding EIN	554,516	333,421
Total	Records	3,196,870	3,186,049
M IRS			

### SRFMI - Organizational Goals

- SRFMI relates to our Organizational goals outlined in the IRS Strategic Plan
  - Strengthen partnerships across government to gather and share additional information to ensure effective tax administration
  - Improve compliance by leveraging third-party reporting information
  - Expand enforcement approaches and methods on selecting additional work streams
  - Improve filing compliance as part of a comprehensive non-filer program
  - Develop improved, research-driven methods and tools to detect and combat non-compliance and improve resource allocation



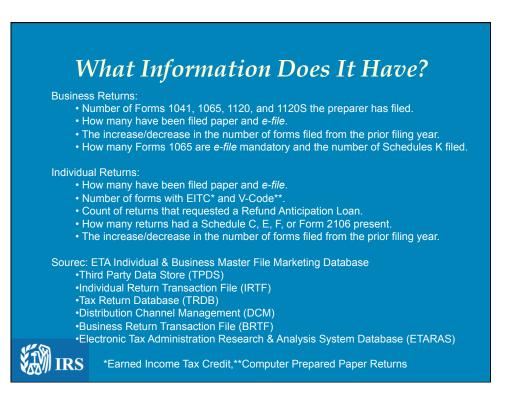


#### What Is The ETA Preparer Database?

The ETA Preparer Database is comprehensive collection of return information for every unique preparer that has filed 100 or more business and individual returns the prior filing year.

These preparers can be Electronic Return Originators (EROs), Enrolled Agents, Practitioner TIN applicants, and SIDN applicants.

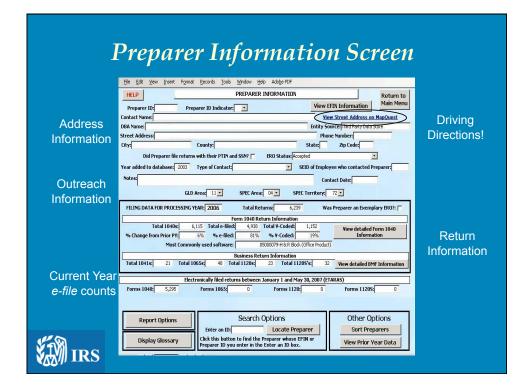




# How We Aggregate Return Information

					Table	1		
	Table 1 provides us with sample			eparer EIN			Count	
	count results for each Preparer and Preparer SSN combination		123	3456789			100	
					1234	56789	50	
					1111	11111	100	
A three	step process is followed		111	111111			100	
	termine a form count.		111	111111 9876		54321	100	
					Table :	2		
	We need to create a unique Preparer ID. Table 2 is an example			Prepare	Preparer SSN Prepa		irer ID	Count
	of how we create Preparer ID from the results shown in Table 1. EIN is	123456	789			1234	56789	100
	given preference over SSN when			12345	6789	1234	56789	50
	determining the value of Preparer ID.			11111	1111	1111	11111	100
		1111111	111			1111	11111	100
This process	is followed for present in the	1111111	111	98765	4321	1111	11111	100
database.					Table	3	7	
No mark	Table 3 shows the fin			Prepa	arer ID	Count		
VAN IRS	each unique Prepare	ind.		1234	56789	150	)	
				1111	11111	300		

	Main	Menu	
	Microsoft Access - [ETA PREPARER DATABASE MAIN MENU]		
	Eile Edit View Insert Format Records Tools Window Help	Adobe PDF	
	▼ Tahoma ▼ 16 ▼ <b>B I</b> <u>U</u>	: ≡≡≡ ≜·  <u>A</u> · ∠· □· =·	
	HELP ETA PREPARER DATAE Version 1.0		
	View Preparer Information	Click this button to view the Preparers in the database.	
	Find Preparer Search ID:	Click this button to find the Preparer whose EFIN or Preparer ID you enter in the Search ID box.	
	Delete Preparer	Click this button to delete a Preparer from the database.	
	View EFIN Information	Click this button to view EFINs.	
	Find EFIN Search ID:	Click this button to find the information for the EFIN you enter in the Search ID box.	
	Export/Import Information	Click this button to Export contact information from this database or Import information to this database.	
	Generate Contact Report	Click this button to generate a report of preparer contacts made.	
	View Database Help	Click this button to view Help Information file.	
	View Database Glossary	Click this button to view Database Glossary.	
12-00	Exit ETA Preparer Database	Click this button to exit the ETA Preparer Database.	
<b>V</b> IRS	Prepared by SB/SE Research, Brooklyn/Hartford Contact: Joe Scardina (718) 488-2959		



		Ρ		Prep			C I		
	Prepa	rer ID:				Preparer	ID Indica		
Preparer Name: DBA Name:						<b>T</b> L:	rd Party Dat	Entity Source	
Street Address:							one Numb		
City: MT PLEASANT			County: HENRY			State:		p Code: 52641	
	file retu	ns with th	eir PTIN and SSN?		ERO S	tatus: Accepted - TPDS		p couci szori	
Type of Contact:						ontacted preparer:	Ye	ar added to database:	2003
Notes:							itact Date:		
GLD 09	SPEC AR	EA: 03	SPEC Territory: 53	FII		DATA FOR PROCESSING	2008	Total Returns:	8,517
			Form 104	) Retu	rn Infe	ormation			
Tota	al 1040s:	6,927	Total V-Coded:		215	Schedule C Present:	1,634	e-file Rejected:	156
% Change from		0%	SB/SE V-Coded:		177	Schedule E Present:	2,473	Extensions:	436
	SB/SE:	4,148	W/IV-Coded:		38	Schedule F Present:	1,194	PIN Present:	6,702
	W/I:	2,779	Percent V-Coded:		0%	Form 2106 Present:	254	RAL Requested: EITC Claimed:	0 427
Tota	l e-filed:	6,702	Total Filed After 4/15:		507	Refund:	4,085	Life chines.	127
% Change from	Drior DV:	-1%	e-filed After 4/15:		0	Balance Due:	2,489	Percent EITC:	6%
% change ironn	FIIO FT.	-170	e-med Auler 4/15.		0	balance Due.	2,409	RAC Requested:	0
	e-filed:	3,965	Paper After 4/15:		102	Even:	353		
w/	I e-filed:	2,737	Paper:		225			ommonly used ommonly used	
Percent	t e-filed:	97%	Paper.		225	07000030 - Lacerte		ommonly used	
			Business	Return	1 Infor	mation			
Total 10	)41s:	252	Total 1065s:	302		Total 1120:	286	Total	750
% Change				10%	%	Change from Prior:	4%	% Change from	0%
1041s e-		9	1065s e-filed:	255		e-filed:	241	e-filed:	661
% Change from F 1041s Pa		243	% Change from Prior: 1 1065s Paper:	.00% 47		Paper:	45	Paper:	89
10415 Pa	aper.	245	Mandated 1065s:	47					
				L,034					
		Form 1	040 Distribution Managem	ent In	forma	tion for January-April 1	5, 2009		
	DCM	l e-filed:	5,900 DCM Pa	per:	116	V-Coded	68		
		Electr	onically filed returns betw	een Ja			ARAS)		
Forms 1040:	5,997		Forms 1065: 261		Fo	orms 1120: 168		Forms 5	598



The ETA Preparer Database

#### Kevin A. Mullen, SB/SE Research Brooklyn/Hartford

The ETA Preparer Database contains information on all unique preparer identification numbers that are present on 100 or more tax returns in the prior processing year. For each preparer id, the database displays how many Forms 1040, 1041, 1065, 1120, 1120S the preparer filed. It also shows how many returns were filed electronically and paper. It also shows the number of Schedules K-1s and mandatory e-file Forms 1065 the preparer submitted. Additional information for Forms 1040 include: V-Code, EITC present, Schedules C, E, F, and Form 2106 present, RAC, RAL, returns filed after April 15<sup>th</sup>, efile software most commonly used, extensions, refunds, balance due, and even returns. There are also current processing year counts taken from the Distribution Chanel Management and Electronic Tax Administration Research and Analysis System databases. If data are available, the Preparer Database also has address and contact information for each preparer.

Lisa Burch 202-283-4845 Lisa.M.Burch@irs.gov