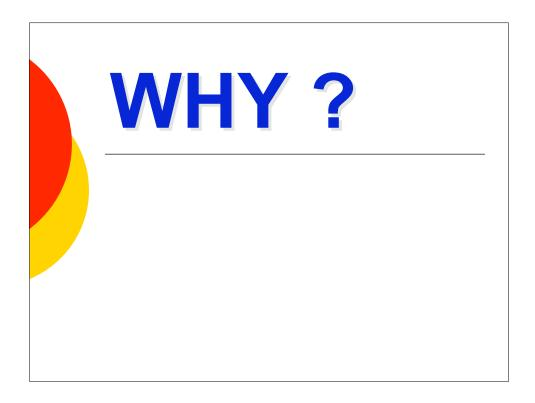


Have "We" Learned Anything?

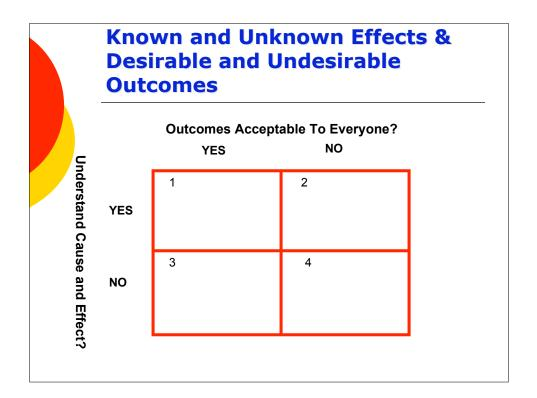
Most Recent 12
Month Period of
Economic Expansion



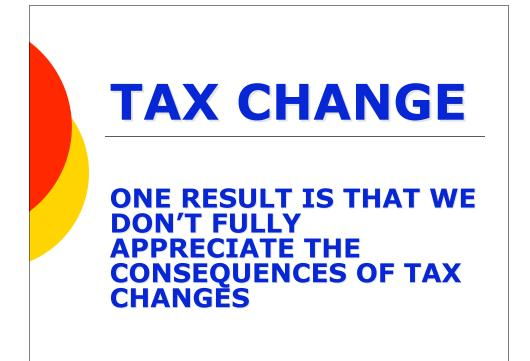


WE ONLY THINK WE

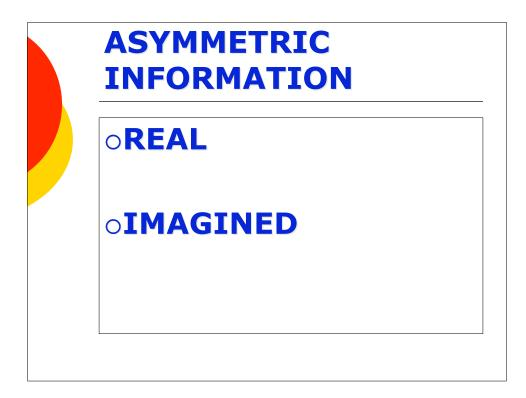
UNDERSTAND RELATIONSHIPS



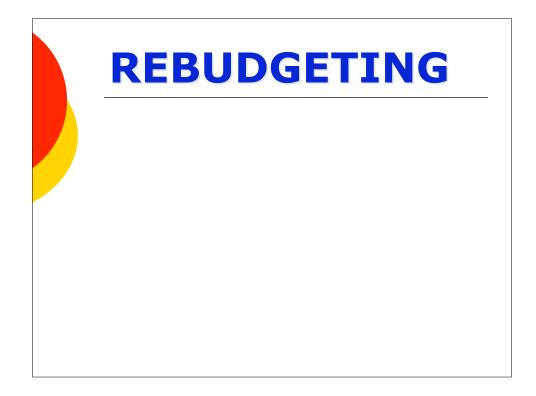












DEALING WITH AGENTS OF IMPATIENCE

DEVELOPING METHODS AND A CULTURE TO USE ASYMMETRIC INFORMATION

RISK ADDRESS AND USE YOUR UNDERSTANDING OF RISK




TABLE 5 REGRESSION COEFFICIENTS FOR HORIZONTAL EQUITY ANALYSIS (Data Are Segregated by Property Value)												
Variable Name	Aggregate	Mortgage Lender Criteria			Quintile Criteria					Clapp Uniteria		
		Lender 1	Lender 2	Lender 1	Quantile 1	Quantile 2	Quantile 3	Quantile 4	Quintile 5	Clapp 1	Clapp 2	Clapp 3
Industrial	0.0167	-41.0456	-0.0048	0.0166	-0.0593	-0.0956*	-0.0650	0.0118	0.0632	-0.0396	0.0103	0.0795
Office	0.1009*	0.2095*	0.1237*	0.0738	0.2179*	0.1800*	0.2171*	0.2323*	0.1415	0.1132*	0.1368*	0.0839
Retail	-0.1350*	0.0151	-0.1195*	-0.0396	0.0264	-0.0241	-0.0111	0.0749	0.0455	-0.0491	-0.1940*	0.0101
Seller Out-of-State	0.0284*	0.0432*	0.0447*	-11.0065	0.0579*	0.0443*	0.0363	0.0406	0.0237	-0.0002	0.0540*	0.0276
18.54.11	0.0786*	0.3242*	0.1709*	0.1949*	0.3597*	0.4142	0 3322*	0.3968*	0.1999	0.2266*	0.0845*	0.0784
In No Floors	-0.0017	0.0036	-0.0428	0.009	0.0425	-0.0117	-0.0869*	0.0346	0.0411	-0.0027	-0.0550	0.0650
Land-to-Bldg Rate	0.0004	0.0091*	0.0026*	0.0004	0.0094*	0.0183*	0.0020	0.0108*	0.0006	0.0060*	-0.0007	0.0004
AN	D.0078*	-0.0002	0.0045*	0.0223*	-0.0042	REDUCT	-0.0053*	0.0021	0.0219	0.0007	D (X)57*	0.0156
Age Sq.	-0.0001*	-0.0007*	-0.0001*	-0.0005*	-0.0001	-0.0001	-0.9001	-0.0002*	-0.0009	-0.0001*	-0.0002*	-0.0003
Better Condition	-0.2084*	-0.0396	-0.2096*	-0.0526*	-0.0462	-0.1294*	-0.1893*	-0 1136*	-0.1108	-0.0816	-0.2817*	-0.1115*
Warse Condition	0.0973*	0.0450	0.0466	0.2861*	0.0348	0.0252	-0.0157	0.0291	0.2675	0.0384	0.1196	0.2034
Black & Stucor	0.0222	0.0090	0.03399	0.0128	0.0110	-0.0084	0.0060	0.0017	0.0323	0.0035	0.0301	0.0271
Frame	-0.0328*	-0.0146	-0.0463	-0.0441	-0.0143	-0.1402*	0 0358	-0.0304	0.0043	0.0059	-0.0595	0.0111
Other Materials	-0.0320*	0.0686*	-0.0212	-0.0301	-0.0007*	-0.0475	0.0394	-0.060Z	-0.0243	-0.0782*	-0.009%	-0.0189
Sottedale/CC	-0.0474*	-0.0144	0.0149	-0.0202	0.0089	0.0868*	0.0395	0.1373*	0.0100	-0.0004	-0.0944	-0.0342
Tempe	-0.0040	0.0145	0.0467	-0.0054	0.0304	0.0705	0.5713	0.0913*	0.0039	0.0030	0.0241	-0.0266
East Valley	0.0429*	0.0375	0.0373	0.0046	0.0437	0.0371	0.0417	8800.0	0.0002	0.0960	0.0463	0.0329
West Valley	0.0412*	0.0438	0.0117	0.0100	0.0435	-0.0644	0.0394	40,0154	0.0103	0.0538	11/0642	0 /0227
Year 1999	-0.0456*	-0.0332	-0.0453	0.0655	0.0045	-0.0494	-0.0707*	0.0147	0.0556	0.0017	-0.0826*	-0.0088
Year 2000	-0.09990*	-0.0935*	-0.0520*	0.0353	-0.0889	-0.0591	-0.9798*	0.0950*	0.0094	-0.0614*	-8.1496*	-0.0113
Yan 2001	-0.1131*	-0.1220*	-0.0821*	0//383	-0.0686	-0.0691	-0.1001*	0.0705	0.0352	-0.0902*	-17.1534*	0.0098
Yest 2002	-0.10x17*	-0.1279*	-0.0372	0.0453	-0.0602	0.0938*	-0.0236	0.1057*	0.0551	-0.1020	-0.1367*	0.0272
Year 2003	-0.0912*	0.0771*	-0.13407	0.0571	-0.0414	-0.0096	-0.0236	0.1491*	0.0655	-0.0680	-0.1415*	0.01%
Constant	-1.1907*	-3 1693*	-2.0880*	-2.8826*	-1.3812*	-4.1215*	-14387*	-4.6411*	-3.0024	-2.3751*	-1.1910*	-1.4770
F-statistic	107.51*	42.48*	\$3.88*	3.58*	31 25*	34.98*	31.86*	16.81*	3.01*	19.74*	71.73*	4.93*
Adj. R-5q	0.1857	0 2925	0.2428	0.3135	0.1175	0.1517	0.3234	0.4275	0.3167	0.2017	0.2195	0.1736
No. of Obs	4,499	1.363	7.383	753	918	563	908	8991	209	1,173	2,016	1,310




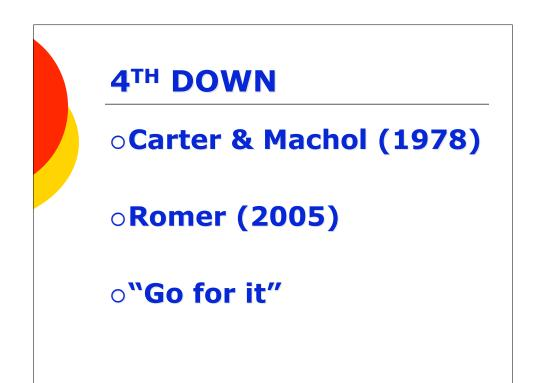
Table 1. Characteristics of the Patien					
Charleitensle;	All Patients (N-761)	Patients with ERCCL-Positive Turners (N=115)	Patients with ERCCI Negative Tumors (N = 426)	P Valuni.	1
		manufus (Seconda)			
Agri				0.002	
<15 pt	231 (80)	8) (24)	151 (15)		
53-44 yr	330 (43)	161 (48)	1.6/9 (447)		
The first states	200 (26)	94 (28)	106 (35)		
50				<0.001	
Mair	421.(82)	252 (87)	528 (77)		
Female	148 (14)	43 (23)	347 (23)		
Pathological TMM stage				0.91	
Stage 1	267 (15)	11.9 (36)	3.48 (55)		
Slage II	175 (25)	76.(2))	99 (23)		
Stage III Turmor	313 (42)	140 (47)	779 (47)	0.10	
Ti	116 (14)	60 (38)	58 (14)	0.00	
12	-452 (29)	138 (56)	264 (62)		
12	181 (24)	85 (25)	76 (23)		
14	10(11)	2 (1)	8 (2)		
Histologic type			4 (4)	100.04	
Squareasi of architera	428 (54)	236 (70)	190 (45)		
Admocarcinoma	242 (31)	71 (23)	371 (40)		
(Diller)	98 (12)	28 (8)	85 (15)		
Performatice-station screet				0.00	
	426 (54)	188 (26)	238 (56)		
1	276.049	413 (24)	167 (18)		
2	59 (8)	14 (10)	25 (4)		
Please al investion				0.007	
Yes	61.(8)	17 (11)	24(4)		
No.	/00 (92)	298 (89)	A0(2 (%A)		
Vascular invasion				0.04	
765	(22 (29)	85 (25)	13/7-(52)		
No	13.9 (71)	230 (75)	229 (63)		
Surgery				0.35	
Pnoumdnechtmy	106 (40)	:#1 (#2)	145 (39)		
Lobecturny of Legmentecturny	455 (60)	194 (58)	261 (61)		
Radiutherapy				0.85	
Yes	149 (24)	K2 (24)	117 (27)		
No	162 (74)	253 (76)	809 (77)	100	
Planned dose of cuplistin				0.67	
80 mg/m² per cycle	(\$1) 9(13)	58 (17)	81 (19)		
100 mg/m ³ per cycle	544 (11)	247 (73)	396 (20)		
120 mg/m ^b per cycle	78.(10)	11 (10)	46 (113)		



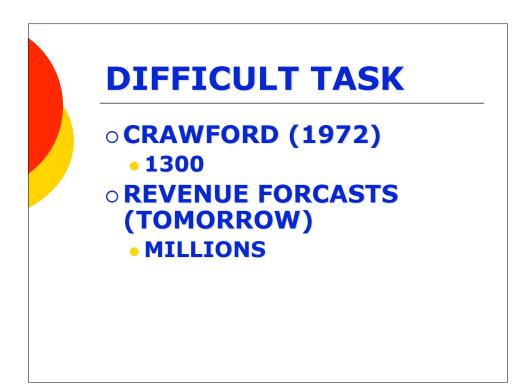



 Half Life of Technical Skills

Coverage in An
Economics Class











WHAT HAPPENS IF you allow the 'AGENTS' TO WIN?





